




EASTER MEMORY GAME









How to play!

- 1. Simply print both sheets of playing cards and then cut them up carefully.
- 2. Shuffle the cards and lay them face down in rows.
- 3. The first player takes their turn by turning over any two cards.
 - If the two cards match, you can set them aside and keep them.
 - If they don't match, you have to turn both cards back over, but try and remember what they were!
- 4. The next player takes a turn, then the next, and so on until all the pairs have been found and matched.
- 5. At the end, everyone counts their pairs and the player with the most pairs wins!

York mumbler

EASTER MEMORY GAME



York mumbler

EASTER MEMORY GAME

